

Product Datasheet Date: 22/12/2016

Metal halide lamp with quartz burner HRI-E 1000W/NSC/230/F/E40

Logistic Data

Article No.	32416584
Code	HRI-E 1000W/NSC/230/F/E40
Product EAN	4008597165849
Customs tariff no.	85393290
Box quantitiy (pcs.)	6
EAN Box	4008597465840
Gross weight of box in kg	4.428
Length of box in m	0.55
Width of box in m	0.37
Height of box in m	0.44
Pieces per palette	90
ETIM class	EC000037
ETIM class name	Metal halide lamp without reflector




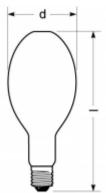
Lamp nominal wattage	1 kW
Rated wattage	1065.0 W
Mains voltage	230 V
Ignition voltage	4.0 to 5.0
Lamp's nominal current	9.5 A
Nominal choke current	9.5 A
Running up current max.	190%
Compensation capacitor for 50Hz operation	85 μF
Energy Consumption kWh/1000h	1171,5
Fuse	Daelay-action; min. double Nominal current

Light Application Parameters

Luminous flux	100000 lm
Rated lamp luminous flux	100000 lm
Luminous efficiency	93.9 lm/W
Radium light colour	Neutral white
Colour temperature	3700 K
Colour rendering index Ra	64
Coloure rendering index Ra nominal	65
Colour rendering group	60-69 (Klasse 2B)









Service Life

Mean service life	10000 h
Info about service life	12B50, 50Hz
Lamp survival factor at 2000h	0.99
Lamp survival factor at 4000h	0.98
Lamp survival factor at 6000h	0.92
Lamp survival factor at 8000h	0.77
Lumen maintenance at 2000h	0.85
Lumen maintenance at 4000h	0.74
Lumen maintenance at 6000h	0.67
Lumen maintenance at 8000h	0.63
Operation mode for LLMF/LSF	50 Hz

Specification

Diameter max.	165 mm
Length max.	380 mm
Overall length	380 mm
Controllable (in suitable circuit)	No
dimmable	nein
Energylabel from 2013	A+
Mercury content	105.0 mg
Base	E40
Lamp shape	ellipsoidal
Design	frosted

Notes on Operation

Starter / Ingnitor	external
Enclosed luminiares required	Yes
Ignition assured down to about (°C)	-20 (with heated ignitor -50)
Re-ignition behaviour	After a few minutes cooling Normal ignition possible.
Burning position	h45
External ballast required	Yes
External ignitor required	Yes
Enclosed luminiares required	Yes

Miscellaneous

EU Directive	TIM
ILCOS name	MC-1000/638-H-E40
LBS name	HIE-h45 1000W/m/638 E40

Notes:

High efficient metal halide lampe in neutral white light colour; very high luminous efficiency at good colour rendering.

Please, refer to www.radium.de/recycling for notes on disposal of burned-out lamps as well as lamp breakage. The field 'info about service life' contains the frame conditions according to standards based on which the specific service life has been determined. So, for example, "12B50, 50Hz" means that the mean service life (B50) has been determined with a 12h switching cycle at mains (frequency 50Hz), "3B50, HF" is based on a 3h switching cycle at electronic control gear (high frequency).



Notes

Base



E40 IEC/EN 60061-1 sheet 7004-24-6

Spectrum

Natural daylight is a mixture of direct sunlight and the light of the sky. Therefore, its spectral composition changes permanently due to the changing time of day. The standardised light classification D65 corresponds to a daylight with a colour temperature of approximately 6500 K.

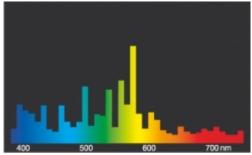
Every discharge lamp type has got an individual spectral power distribution according to its chemical filling. From this result important properties light colour or colour rendering.

Should the spectral lines be very close together the lamp presumably has got a very good colour rendering index, so, Ra might be near 100. Does the spectrum rather look like single lines or frayed out the colour rendering of the lamp will probably be not as good.

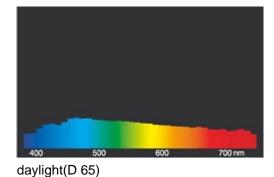
If number and height of the spectral lines within the blue range (around 400 nm) prevails it might be a lamp with a rather cold light colour like for example daylight. On the other hand, should the red (around 700 nm) or the red and yellow (around 600 nm) range be dominant one can assume that the lamp will be a rather warm light colour like WDL.

After the lamp start a metal hlide lamp needs about 2-4 minutes time to reach its full luminous flux, all colours in the spectrum are within the discharge arc then.

Visible region from 380 to 780 nm; height of graph corresponding with relative spectral emission (400mW/klm) per 10nm.







Special features

Please, dump as special waste, no ordinary household waste!



General notes

The technical design data in accordance with DIN and IEC. The producer does not take any responsibility for damage to persons or property in case of unsuitable operation or handling of the product. Operating data and dimensions are valid within the usual tolerances. Related lamp types (different bases, mains voltages) may be available on request. Sale and delivery are effected in accordance with the Radium Terms of Delivery and Payment valid on the day of conclusion of contract. Packing units offer economical advantages to the purchase and logistic department. Please match your quantity volume accordingly. For orders of a minimum quantity (clefts) with a lamp model the amount lower than the volume of each packaging unit, we will invoice 10 % additional charge per lamp type. Technical changes and terms of delivery are reserved. Manipulation of any kind to packaging or product is not permissible as this will violate Radium brand rights. Furthermore, technical properties of the product can change to its disadvantage or even destruction. Therefore, Radium cannot be responsible for consequential damages.

® = Registered trademark

Subject to change without notice. Errors and omissions excepted.

All technical data without guarantee.