

DULUX F 24 W/830 2G10

OSRAM DULUX F | Flat CFLni, 2 tubes, with 4-pin base for ECG/CCG operation



Areas of application

- Offices, public buildings
- Shops
- Supermarkets and department stores
- Hotels, restaurants
- Industry

Product benefits

- Very economical
- Good quality of light
- Excellent luminous efficiency
- Extremely low profile
- Long service life

Product features

- Short and compact pin-base lamp with double-turn tubes
- Single-ended four-pin plug-in 2G10 base
- Average life: 10,000 h
- Color rendering index R_a: 80...89



Technical data

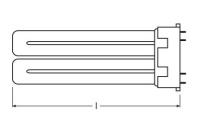
Electrical data

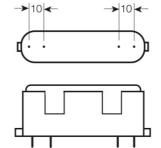
Nominal wattage	24.00 W
Rated wattage	24.00 W
Rated luminous flux	1700 lm

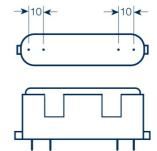
Photometrical data

Nominal luminous flux	1700 lm			
Light color (designation)	LUMILUX Warm White			
Luminous flux at 25 °C 1700 lm				
Color temperature	3000 K			
Color rendering index Ra	8089			
Rated LLMF at 4,000 h	0.86			
Rated LLMF at 6,000 h	0.83			
Rated LLMF at 8,000 h	0.81			
Rated LLMF at 12,000 h	0.77			
Luminance	2.5 cd/cm ²			

Dimensions & weight







Diameter	17.5 mm		
Overall length	165.0 mm		
Tube diameter	17.5 mm		
Length	165.0 mm		
Length acc. to IEC standard	165 mm		
Outer bulb	T16		
Maximum diameter	17.0 mm		

Temperatures & operating conditions

Rated ambient temp.w.max.luminous flux	25.0 °C
--	---------

Lifespan

Nominal lamp life time	13000 h		
Rated lamp life time	13000 h		
Service life	9000 h ¹⁾		
Rated lamp survival factor at 2,000 h	0.99		
Rated lamp survival factor at 4,000 h	0.99		
Rated lamp survival factor at 6,000 h	0.99		
Rated lamp survival factor at 8,000 h	0.95		
Rated lamp survival factor at 12,000 h	0.64		
Operation mode LLMF/LSF	HF		
Lifespan	10000 h ¹⁾		

¹⁾ With preheat ECG

Additional product data

Base (standard designation)	2G10			
Lamp mercury content	2.5 mg			

Capabilities

Suitable for indoor	Yes
---------------------	-----

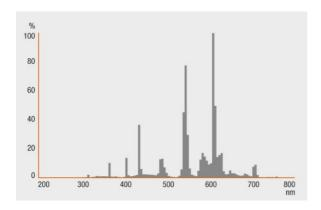
Certificates & standards

Energy efficiency class	Α		
Energy consumption	27 kWh/1000h		

Country specific categorizations

ILCOS	FSD-24/830-E-2G10-90/165
-------	--------------------------

Light Distribution



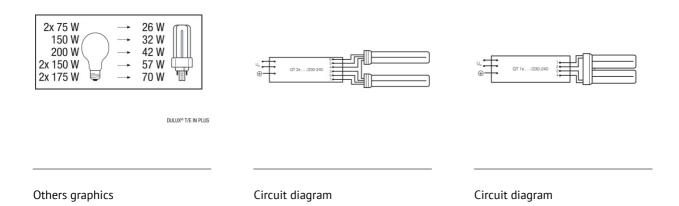
Spectral power distribution

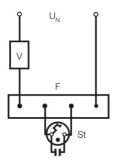
Equipment / Accessories

- Suitable for operation on electronic and conventional control gear

Safety advice

In case of lamp breakage: www.osram.com/brokenlamp





Circuit diagram

Logistical Data

Product code	Product description	Packaging unit (Pieces/Unit)	Dimensions (length x width x height)	Volume	Gross weight
4050300333601	DULUX F 24 W/830 2G10	Shipping carton box 10	280 mm x 105 mm x 195 mm	5.73 dm ³	1319.00 g

The mentioned product code describes the smallest quantity unit which can be ordered. One shipping unit can contain one or more single products. When placing an order, for the quantity please enter single or multiples of a shipping unit.

References / Links

For more information on QUICKTRONIC electronic control gear go to

www.osram.com/QUICKTRONIC

Disclaimer

Subject to change without notice. Errors and omission excepted. Always make sure to use the most recent release.

DULUX F 24 W/830 2G10

OSRAM DULUX F | Flat CFLni, 2 tubes, with 4-pin base for ECG/CCG operation

Product name	Product name ECG	EAN	Nominal current	Nominal wattage + Power loss	Luminous flux at 35 °C	Number of lighting outlets
DULUX F 24 W/830 2G10	QT-ECO 1x18-24/220-240 L	4050300660417	0.16 A	22.50 W	1500 lm	1
	QT-ECO 1x18-24/220-240 S	4050300638560	0.16 A	22.50 W	1500 lm	1
	QTi 1x14/24 DIM	4050300870922	0.11 A	25.00 W	1700 lm	1
	QTi 2x14/24 DIM	4050300870946	0.22 A	49.00 W	1700 lm	2
	QTi 3x14/24 DIM	4008321069719	0.32 A	74.00 W	1700 lm	3
	QTi 4x14/24 DIM	4008321069993	0.43 A	97.60 W	1800 lm	4
	QTi DALI 1x14/24 DIM	4050300870380	0.11 A	25.00 W	1700 lm	1
	QTi DALI 2x14/24 DIM	4050300870861	0.22 A	49.00 W	1700 lm	2
	QTi DALI 3x14/24 DIM	4008321069955	0.32 A	73.40 W	1700 lm	3
	QTi DALI 4x14/24 DIM	4008321070036	0.43 A	97.60 W	1700 lm	4
	QT-M 2x26-42/220-240 S	4008321110022	0.23 A	54.00 W	1700 lm	2
	QTP-DL 1x18-24	4008321117861	0.115 A	26.00 W	1700 lm	1
	QTP-DL 2x18-24	4008321117885	0.22 A	49.00 W	1700 lm	2
	QTP-M 1x26-42	4008321329134	0.12 A	25.00 W	1650 lm	1
	QTP-M 2x26-32	4008321329158	0.21 A	48.00 W	1650 lm	2
	QTP-OPTIMAL 1x18-40	4008321873743	0.12 A	25.00 W	1650 lm	1
	QTP-OPTIMAL 2x18-40	4008321873767	0.23 A	50.00 W	1650 lm	2