

L 22 W/840 G10Q

LUMILUX T9 C | Circular fluorescent lamps 29 mm, with G10Q base



Areas of application

- Public buildings
- Restaurants
- Industry
- Shops
- Supermarkets and department stores
- Hotels

Product benefits

- Extremely economical
- Good quality of light
- Excellent luminous flux
- Excellent uniform illumination with no shadows

Product features

- Good color rendering group: 1B (R_a: 80...89)
- Good average lifetime
- Single-ended round fluorescent lamp
- Dimmable



Technical data

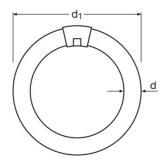
Electrical data

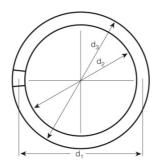
Nominal voltage	62.0 V
Nominal wattage	22.00 W
Rated lamp efficacy (standard condition)	61 lm/W
Rated wattage	22.00 W
Rated luminous flux	1350 lm

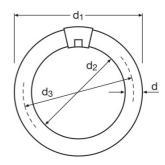
Photometrical data

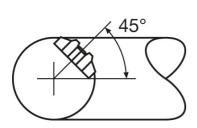
Color rendering index Ra	8089			
Luminous flux at 25 °C	1350 lm			
Light color	840			
Color temperature	4000 K			
Nominal luminous flux	1350 lm			
Light color (designation)	LUMILUX Cool White			
Rated LLMF at 2,000 h	0.80			
Rated LLMF at 4,000 h	0.74			
Rated LLMF at 6,000 h	0.72			
Rated LLMF at 8,000 h	0.70			

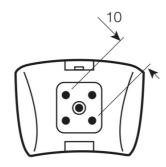
Dimensions & weight











Tube diameter	29 mm
Length	216.0 mm
Diameter	216.0 mm
Maximum diameter	29.0 mm

Temperatures & operating conditions

Rated ambient temp.w.max.luminous flux	25.0 °C

Lifespan

Service life	5000 h ¹⁾
Lifespan	7500 h ¹⁾
Rated lamp survival factor at 2,000 h	0.99
Rated lamp survival factor at 4,000 h	0.95
Rated lamp survival factor at 6,000 h	0.83
Rated lamp survival factor at 8,000 h	0.62
Operation mode LLMF/LSF	50 Hz
Rated lamp life time	9000 h
Nominal lamp life time	9000 h

 $^{^{1)}}$ With preheat ECG

Additional product data

Base (standard designation)	G10q
Lamp mercury content	5.0 mg
Appropriate disposal acc. to WEEE	Yes

Capabilities

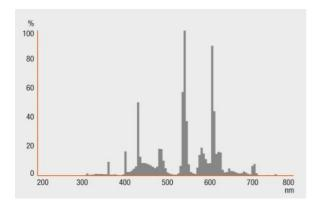
Suitable for indoor	⁄es
---------------------	-----

Certificates & standards

Energy efficiency class B	Energy efficiency class	В
---------------------------	-------------------------	---

Energy consumption	27 kWh/1000h
--------------------	--------------

Light Distribution



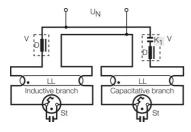
Spectral power distribution

Equipment / Accessories

- Suitable for operation on electronic and conventional control gears

Safety advice

In case of lamp breakage: www.osram.com/brokenlamp



Circuit diagram

Logistical Data

Product code	Product description	Packaging unit (Pieces/Unit)	Dimensions (length x width x height)	Volume	Gross weight
4008321581082	L 22 W/840 G10Q	Shipping carton box 12	450 mm x 227 mm x 238 mm	24.31 dm³	2708.60 g

The mentioned product code describes the smallest quantity unit which can be ordered. One shipping unit can contain one or more single products. When placing an order, for the quantity please enter single or multiples of a shipping unit.

References / Links

For more information on QUICKTRONIC electronic control gear go to

www.osram.com/QUICKTRONIC

Disclaimer

Subject to change without notice. Errors and omission excepted. Always make sure to use the most recent release.

L 22 W/840 G10Q

LUMILUX T9 C | Circular fluorescent lamps 29 mm, with G10Q base

Product name	Product name ECG	EAN	Nominal current	Nominal wattage + Power loss	Luminous flux at 35 °C	Number of lighting outlets
L 22 W/840 G10Q	QT-ECO 1x18-24/220-240 L	4050300660417	0.14 A	20.00 W	1250 lm	1
	QT-ECO 1x18-24/220-240 S	4050300638560	0.14 A	20.00 W	1250 lm	1