

## L 58 W/827

### LUMILUX T8 | Tubular fluorescent lamps 26 mm, with G13 bases



#### Areas of application

- Public buildings
- Office lighting
- Industry
- Shops
- Supermarkets and department stores
- Street lighting
- Outdoor applications only in suitable luminaires

#### **Product benefits**

- Proven lamp technology
- Good economy thanks to high efficiency
- Available in many different light colors (2,700...8,000 K) for various applications

#### **Product features**

- Very good lumen maintenance: 90 % throughout the service lifetime of the lamp
- Good color rendering group: 1B (R<sub>a</sub>: 80...89)
- Dimmable
- Top-quality three-band phosphor: LUMILUX



### Technical data

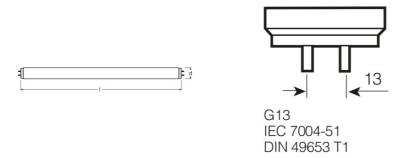
### **Electrical data**

Nominal wattage	58.00 W				
Rated lamp efficacy (HF data 25 °C)	Under clarification by authority and standardization body				
Rated lamp efficacy (standard condition)	90 lm/W				
Rated wattage	58.00 W				
Rated luminous flux	5200 lm				

### Photometrical data

Color rendering index Ra	≥80				
Luminous flux at 25 °C	5200 lm				
Light color	827				
Color temperature	2700 K				
Nominal luminous flux	5200 lm				
Light color (designation)	LUMILUX INTERNA				
Rated LLMF at 2,000 h	0.96				
Rated LLMF at 4,000 h	0.94				
Rated LLMF at 6,000 h	0.93				
Rated LLMF at 8,000 h	0.91				
Rated LLMF at 12,000 h	0.91				
Rated LLMF at 16,000 h	0.90				
Rated LLMF at 20,000 h	0.89				

### **Dimensions & weight**



Tube diameter	26 mm		
Length	1500 mm		
Length with base excl. base pins/connection	1500.00 mm		

Diameter	26.0 mm			
Maximum diameter	26.0 mm			

## Temperatures & operating conditions

### Lifespan

Service life	18000 h <sup>1)</sup>				
Lifespan	20000 h <sup>1)</sup>				
Rated lamp survival factor at 2,000 h	0.99				
Rated lamp survival factor at 4,000 h	0.99				
Rated lamp survival factor at 6,000 h	0.99				
Rated lamp survival factor at 8,000 h	0.99				
Rated lamp survival factor at 12,000 h	0.99				
Rated lamp survival factor at 16,000 h	0.90				
Rated lamp survival factor at 20,000 h	0.50				
Operation mode LLMF/LSF	HF				
Rated lamp life time	20000 h				
Nominal lamp life time	20000 h				

 $<sup>^{1)}</sup>$  With preheat ECG

## Additional product data

Base (standard designation)	G13		
Lamp mercury content	2.3 mg		
Appropriate disposal acc. to WEEE	Yes		

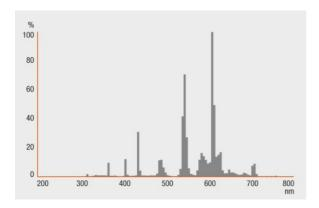
## Capabilities

Dimmable	Yes
Suitable for indoor	Yes

### Certificates & standards

Energy efficiency class	A			
Energy consumption	68 kWh/1000h			

### **Light Distribution**



Spectral power distribution

## System guarantee

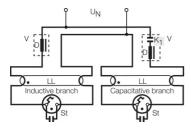
OSRAM System+ Guarantee in combination with OSRAM ECGs



Guarantee

### Safety advice

In case of lamp breakage: www.osram.com/brokenlamp



#### Circuit diagram

#### Logistical Data

Product code	Product description	Packaging unit (Pieces/Unit)	Dimensions (length x width x height)	Volume	Gross weight
4050300325712	L 58 W/827	Shipping carton box 10	1587 mm x 60 mm x 177 mm	16.85 dm³	3658.00 g
4050300603049	L 58 W/827	Shipping carton box 25	1195 mm x 499 mm x 145 mm	86.46 dm <sup>3</sup>	6520.00 g

The mentioned product code describes the smallest quantity unit which can be ordered. One shipping unit can contain one or more single products. When placing an order, for the quantity please enter single or multiples of a shipping unit.

### References / Links

For more information on the system guarantee and the terms and conditions of the guarantee visit

www.osram.com/system-guarantee

For more information on QUICKTRONIC electronic control gear go to

www.osram.com/QUICKTRONIC

#### Disclaimer

Subject to change without notice. Errors and omission excepted. Always make sure to use the most recent release.

L 58 W/827

# LUMILUX T8 | Tubular fluorescent lamps 26 mm, with G13 bases

Product name	Product name ECG	EAN	Nominal current	Nominal wattage + Power loss	Luminous flux at 35 °C	Number of lighting outlets
L 58 W/827	HF 1x58/230-240 DIM		0.25 A	58.00 W	5000 lm	1
	HF 2x58/230-240 DIM	4050300350998	0.48 A	116.00 W	5000 lm	2
	QT 1x58 DIM	4008321645609	0.25 A	55.70 W	5000 lm	1
	QT 2x58 DIM	4008321645814	0.48 A	110.00 W	5000 lm	2
	QT-FIT 5/8 1x54-58	4008321873828	0.24 A	54.00 W	5000 lm	1
	QT-FIT 5/8 2x54-58	4008321873842	0.48 A	107.00 W	5000 lm	2
	QT-FIT8 1x58-70	4008321294227	0.24 A	54.00 W	5000 lm	1
	QT-FIT8 2x58	4008321294289				
	QT-FIT8 2x58-70	4052899151932	0.48 A	109.00 W	5000 lm	2
	QTi 1x28/54/35/49 GII	4008321383358	0.24 A	55.00 W	5000 lm	1
	QTi 2x28/54/35/49 GII	4008321383419	0.47 A	109.00 W	5000 lm	2
	QTi 2x58 DIM		0.47 A	108.00 W	5000 lm	2
	QTi DALI 1x58 DIM	4050300870823	0.25 A	56.00 W	5000 lm	1
	QTi DALI 2x58 DIM	4050300870847	0.47 A	108.00 W	5000 lm	2
	QTP5 1x54	4008321329394	0.25 A	55.00 W	5000 lm	1
	QTP5 2x54	4008321329097	0.48 A	109.00 W	5000 lm	2
	QTP8 1x58	4008321131669	0.24 A	55.00 W	5000 lm	1
	QTP8 2x58	4008321131683	0.45 A	110.00 W	5000 lm	2

Product name	Product name ECG	EAN	Nominal current	Nominal wattage + Power loss	Luminous flux at 35 °C	Number of lighting outlets
	QTP-OPTIMAL 1x54-58	4008321873729	0.25 A	54.00 W	5000 lm	1
	QTP-OPTIMAL 2x54-58	4008321880253	0.49 A	112.00 W	5000 lm	2